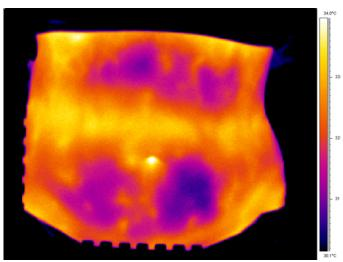
Appendix C Infrared Control Group Images

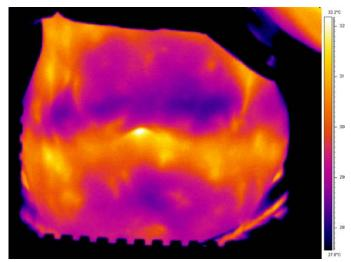
This appendix contains representative images collected from the infrared control group. Sometimes statistical analysis or verbal generalizations obscure or downplay the uniqueness of individual differences. These images are provided in this format to graphically illustrate the variability of abdominal thermal features in nonepileptic individuals.

Each set of images consists of a baseline image taken when the participant first entered the room and bared the abdomen, a second image after 20 minutes of equilibration at room temperature (between 18-23 degrees C.), and a third image following an alcohol swab of the abdomen as described in the methods section of the infrared thermography portion of the report.

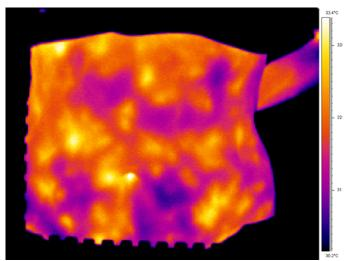
The temperature range (and thus the coloration) for each image was obtained using the software's "auto adjust scale" feature which automatically selects the optimal thermal range for each image. The temperature scale for each image has been included so that viewers can get a sense of the relation of the colors with actual temperatures. Also note the presence of the centimeter scales included at the left and bottom of each image to provide a relative spatial scale for the image.

Our basic finding for this group is that there is considerable variability of abdominal thermal features as indicated by the images in this appendix. However, there does not appear to be a *consistent* cold spot on the right side of the abdomen in this nonepiletic sample. Thus if a *consistent* cold spot were documented in a subgroup of epilepsy patients, this anomaly could not be considered as simply a variant of normal abdominal thermography.

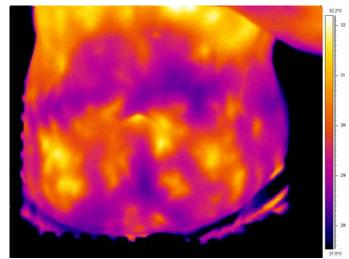





Baseline



After 20 Minutes Equilibration

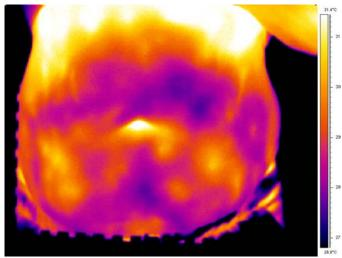


After 20 Minutes Equilibration



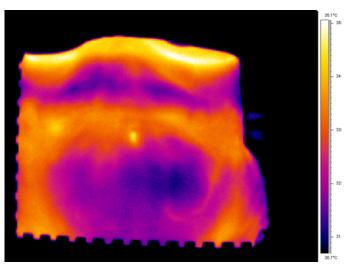
After Alcohol Swab

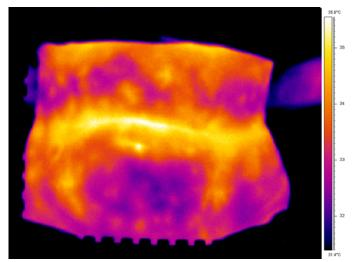
Participant 10 Female, Age 37, BMI 22.01



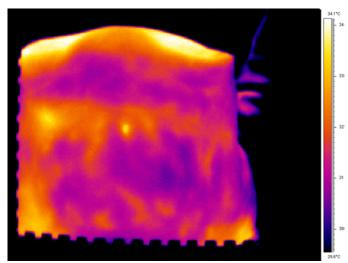
After Alcohol Swab

Participant 11 Female, Age 62, BMI 23.78

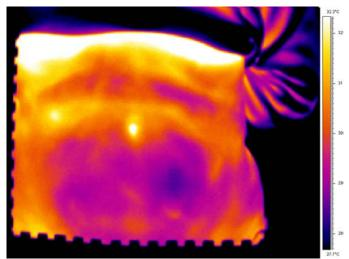




Baseline




After 20 Minutes Equilibration

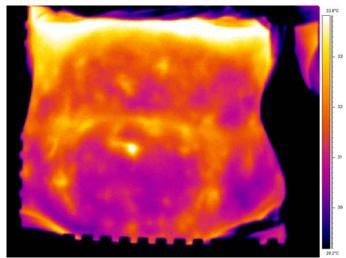


After Alcohol Swab

Participant 12 Female, Age 65, BMI 22.51

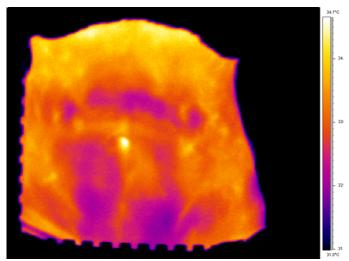


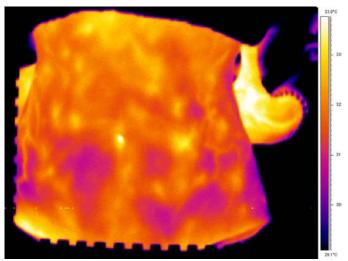
After 20 Minutes Equilibration




After Alcohol Swab

Participant 13 Female, Age 52, BMI 23.94



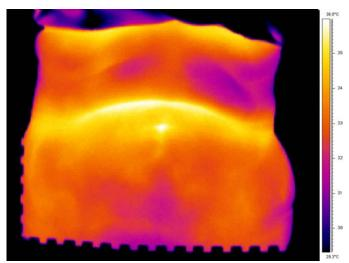


After 20 Minutes Equilibration

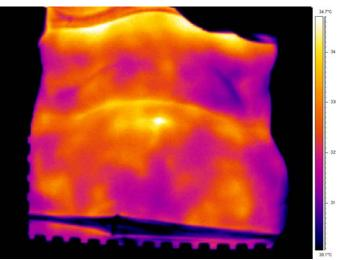


After Alcohol Swab

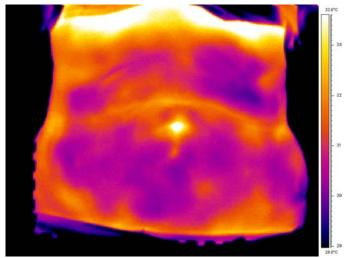
Participant 14 Female, Age 55, BMI 19.41



Baseline

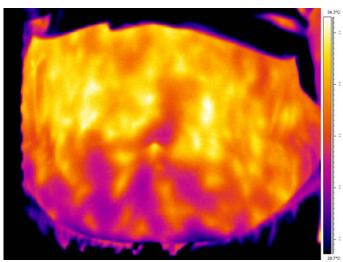


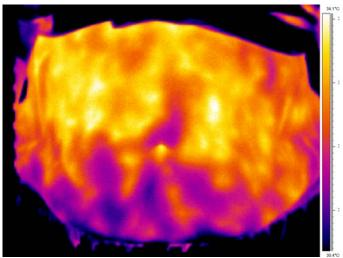
After 20 Minutes Equilibration



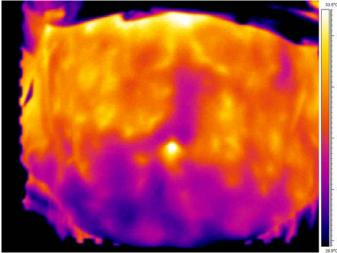
After Alcohol Swab

Participant 15 Female, Age 61, BMI 25.44



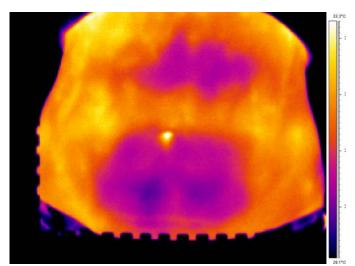


After 20 Minutes Equilibration

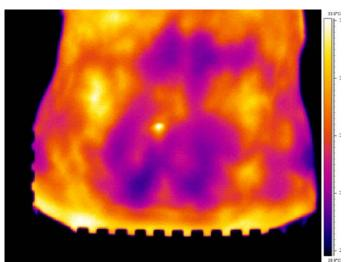


After Alcohol Swab

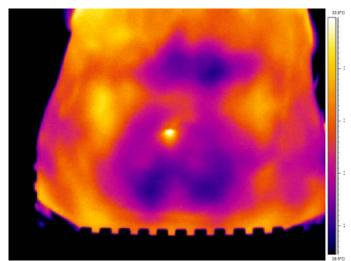
Participant 16 Female, Age 73, BMI 31.16



Baseline

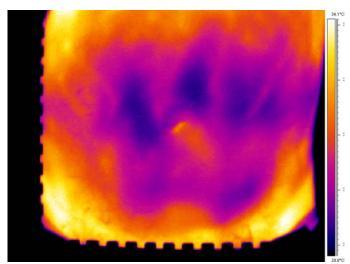


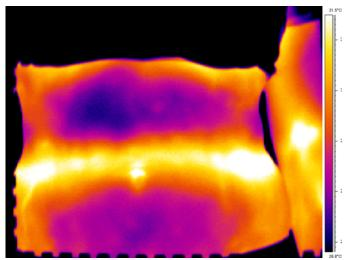
After 20 Minutes Equilibration



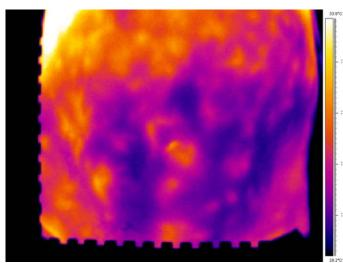
After Alcohol Swab

Participant 17 Female, Age 54, BMI 23.68

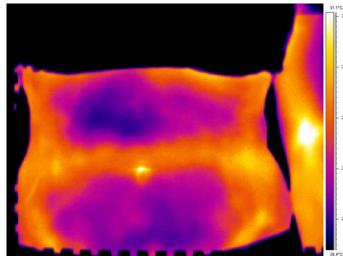





Baseline



After 20 Minutes Equilibration

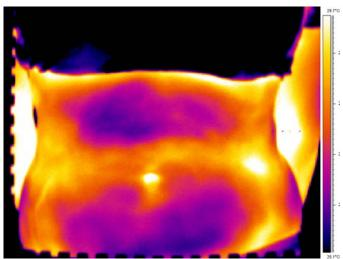


After 20 Minutes Equilibration



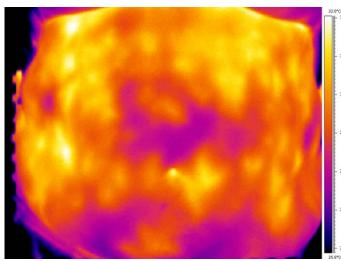
After Alcohol Swab

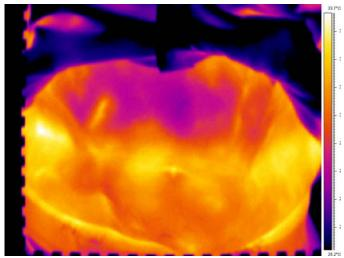
Participant 18 Male, Age 70, BMI 26.50



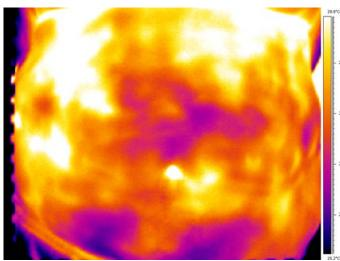
After Alcohol Swab

Participant 19 Female, Age 51, BMI 22.19






Baseline

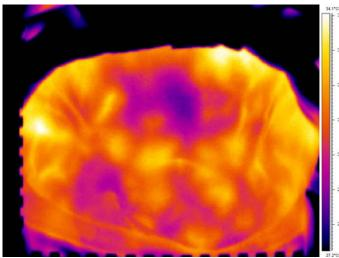


After 20 Minutes Equilibration

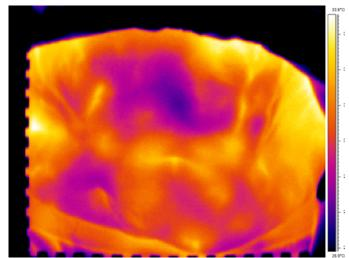


After Alcohol Swab

Participant 20 Female, Age 44, BMI 33.73

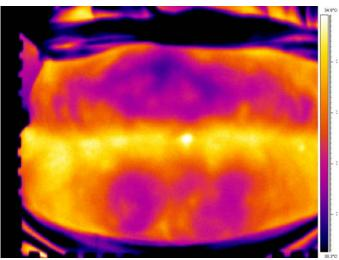


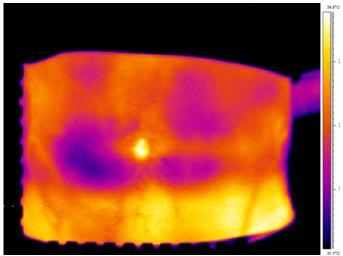
After 20 Minutes Equilibration



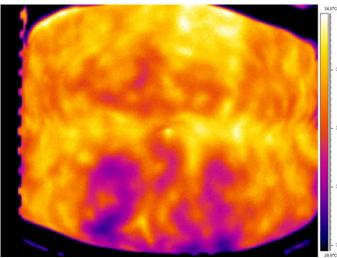
After Alcohol Swab

Participant 21 Male, Age 75, BMI 28.31

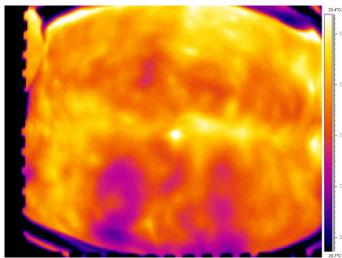




Baseline

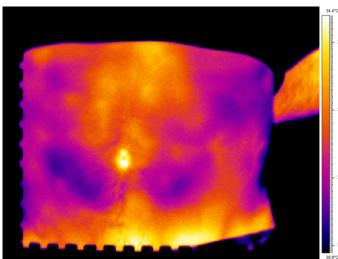


After 20 Minutes Equilibration

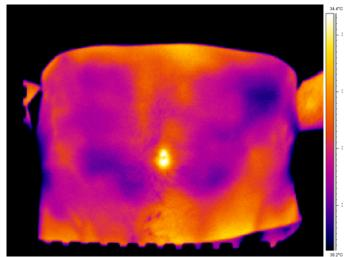


After Alcohol Swab

Participant 22 Female, Age 55, BMI 30.47

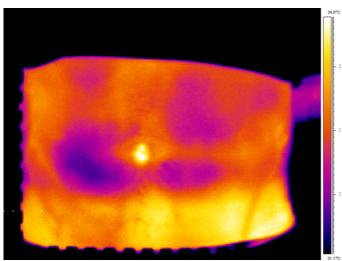


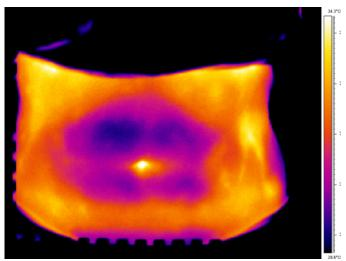
After 20 Minutes Equilibration



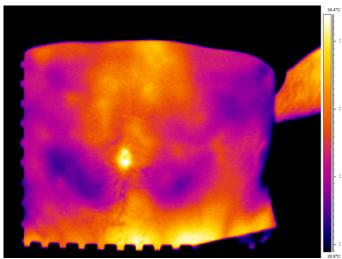
After Alcohol Swab

Participant 23 Female, Age 27, BMI 37.00

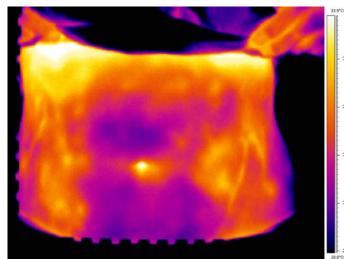





Baseline



After 20 Minutes Equilibration

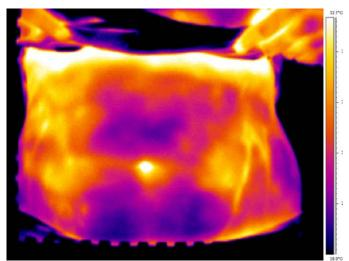


After 20 Minutes Equilibration



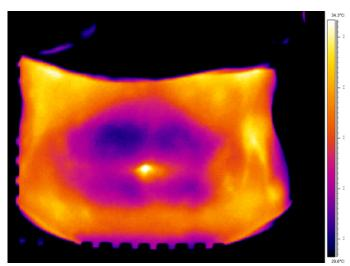
After Alcohol Swab

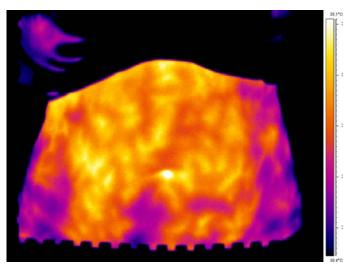
Participant 24 Male, Age 22, BMI 25.05



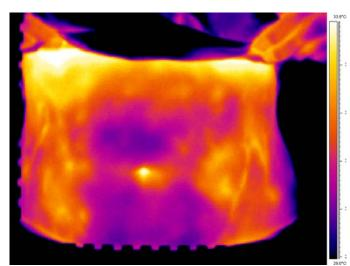
After Alcohol Swab

Participant 25 Male, Age 45, BMI 25.90

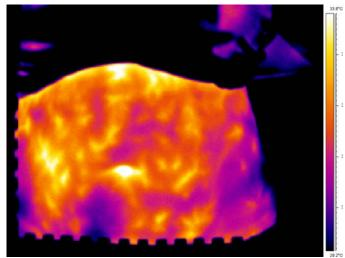




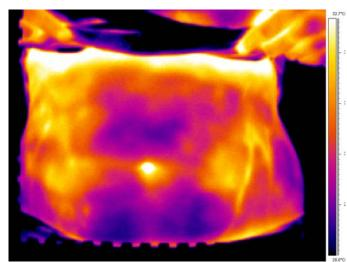
Baseline



After 20 Minutes Equilibration

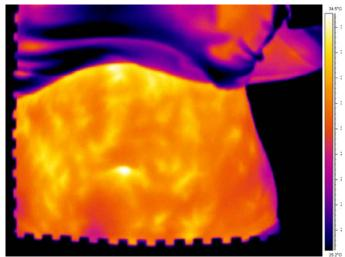


After 20 Minutes Equilibration



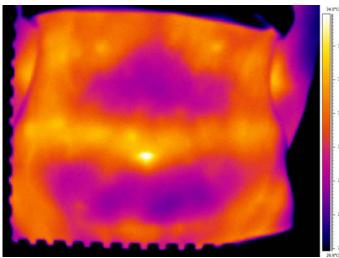
After Alcohol Swab

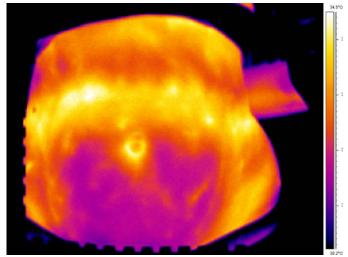
Participant 26 Female, Age 28, BMI 24.33



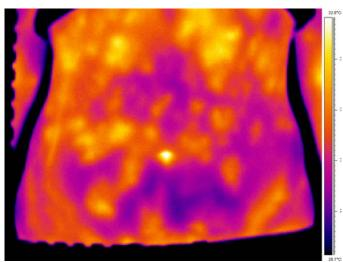
After Alcohol Swab

Participant 27 Female, Age 59, BMI 21.34






Baseline

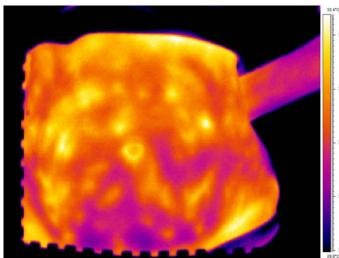


After 20 Minutes Equilibration




After Alcohol Swab

Participant 28 Female, Age 32, BMI 22.49

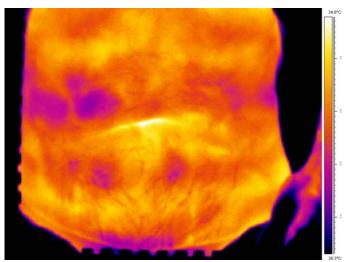


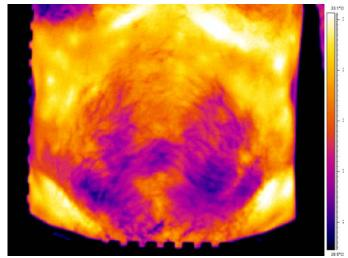
After 20 Minutes Equilibration




After Alcohol Swab

Participant 29 Female, Age 67, BMI 20.41

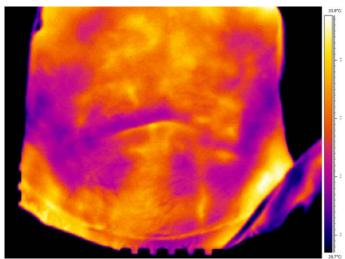




Baseline




After 20 Minutes Equilibration

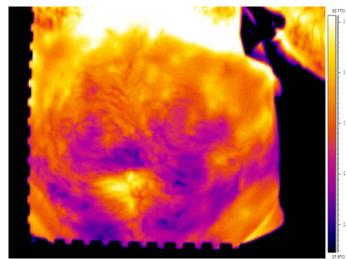


After Alcohol Swab

Participant 30 Male, Age 77, BMI 21.68





After 20 Minutes Equilibration



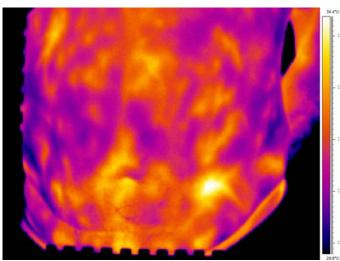
After Alcohol Swab

Participant 31 Male, Age 67, BMI 25.16

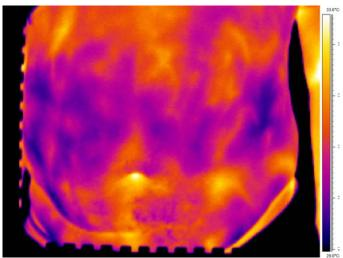




Baseline

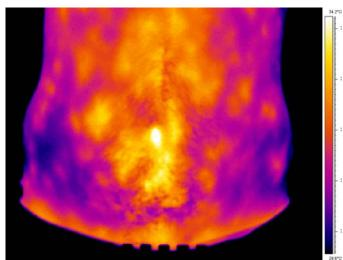


After 20 Minutes Equilibration




After Alcohol Swab

Participant 32 Male, Age 66, BMI 28.35

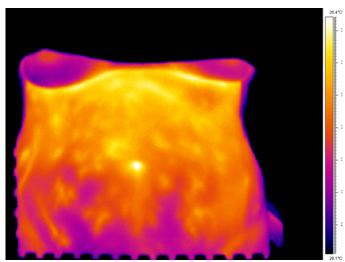


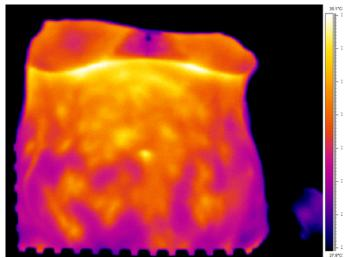
After 20 Minutes Equilibration



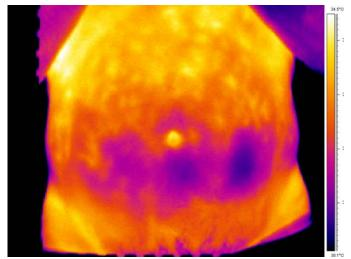
After Alcohol Swab

Participant 33 Male, Age 15, BMI 25.88

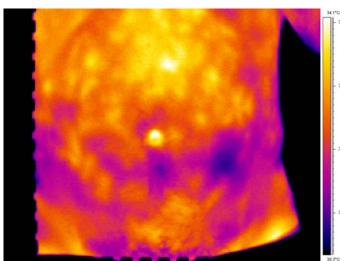




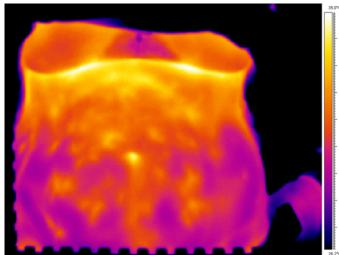
After 20 Minutes Equilibration



Baseline

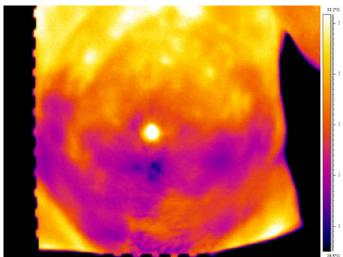


After 20 Minutes Equilibration



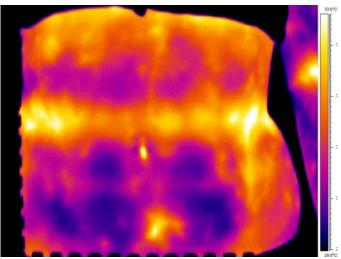
After Alcohol Swab

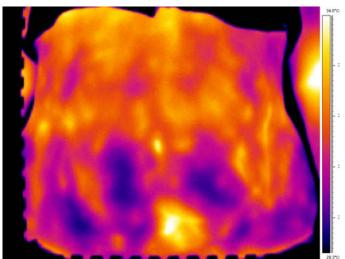
Participant 34 Female, Age 45, BMI 25.44



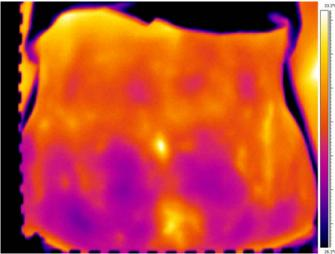
After Alcohol Swab

Participant 35 Male, Age 41, BMI 23.54



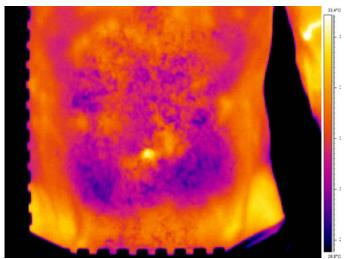


After 20 Minutes Equilibration




After Alcohol Swab

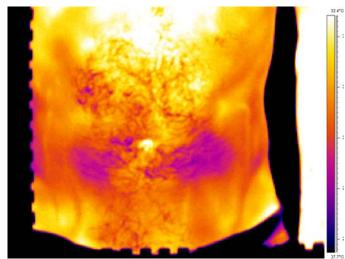
Participant 37 Female, Age 41, BMI 25.83



Baseline

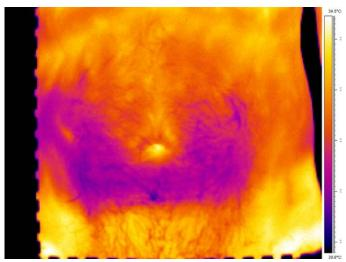


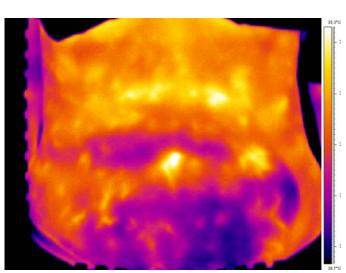
After 20 Minutes Equilibration



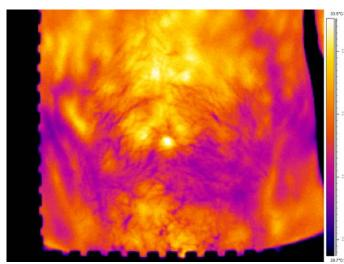
After Alcohol Swab

Participant 38 Male, Age 40, BMI 21.15






Baseline

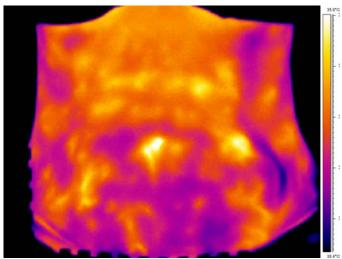


After 20 Minutes Equilibration

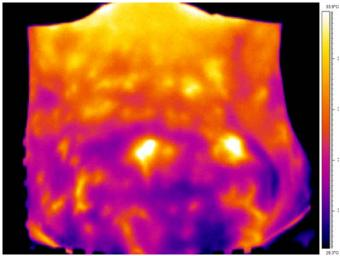


After Alcohol Swab

Participant 39 Male, Age 63, BMI 23.78

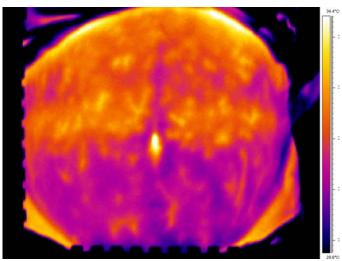


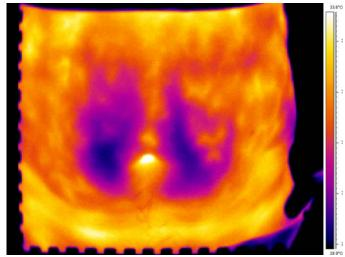
After 20 Minutes Equilibration




After Alcohol Swab

Participant 40 Female, Age 61, BMI 22.94

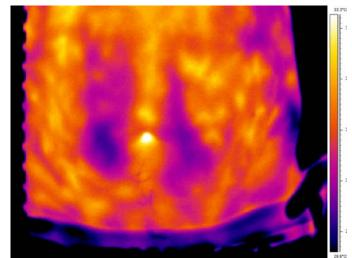




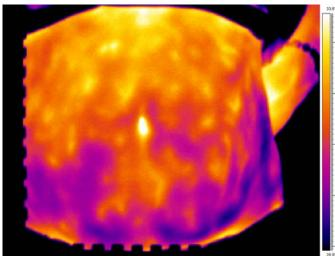
Baseline



After 20 Minutes Equilibration

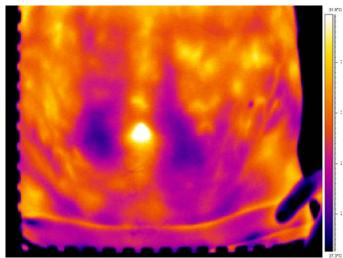


After 20 Minutes Equilibration



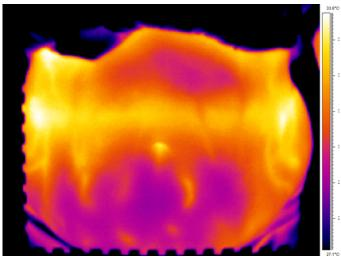
After Alcohol Swab

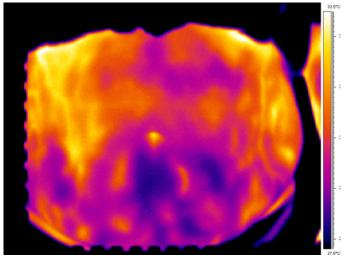
Participant 41 Female, Age 52, BMI 28.04



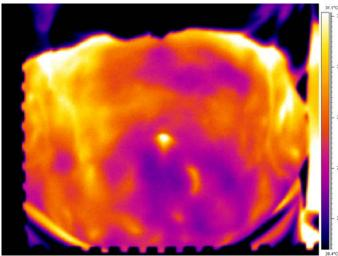
After Alcohol Swab

Participant 42 Male, Age 68, BMI 28.65



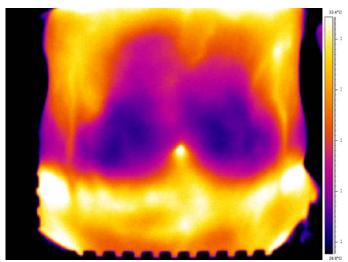


After 20 Minutes Equilibration

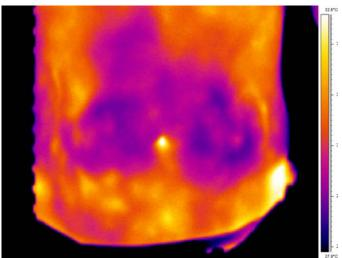


After Alcohol Swab

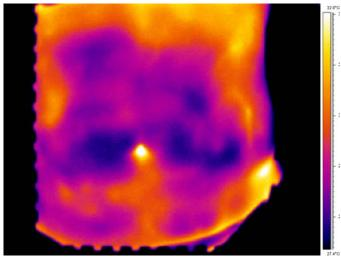
Participant 43 Female, Age 66, BMI 30.24



Baseline

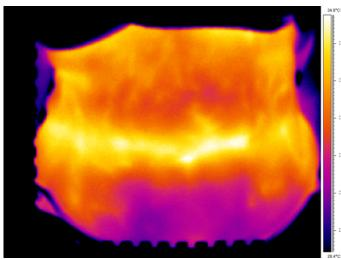


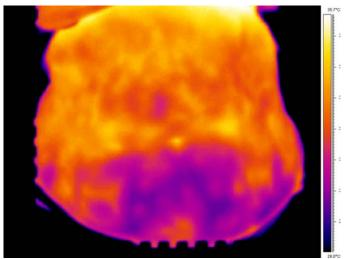
After 20 Minutes Equilibration



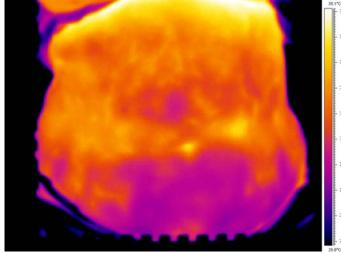
After Alcohol Swab

Participant 44 Female, Age 40, BMI 23.43



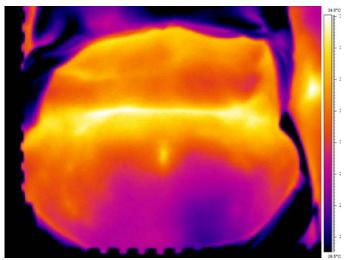


After 20 Minutes Equilibration

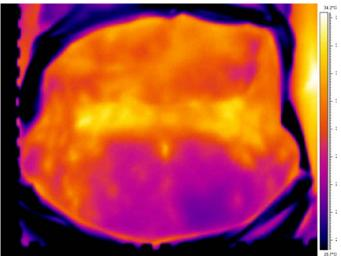


After Alcohol Swab

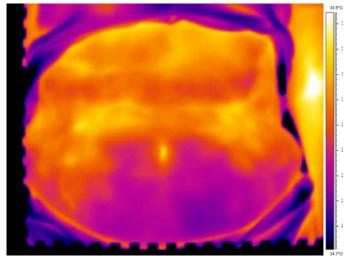
Participant 45 Female, Age 65, BMI 25.80



Baseline

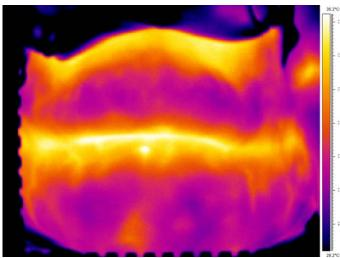


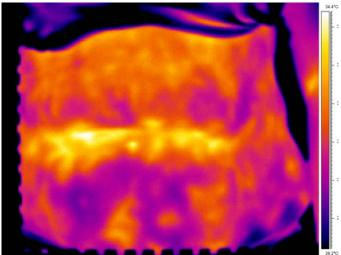
After 20 Minutes Equilibration



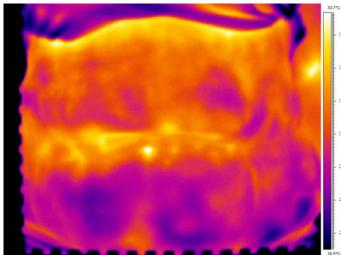
After Alcohol Swab

Participant 46 Female, Age 68, BMI 25.29



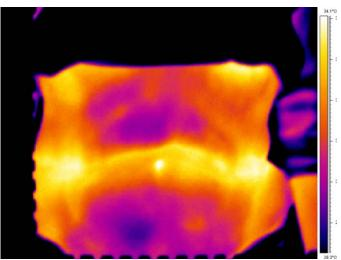


After 20 Minutes Equilibration

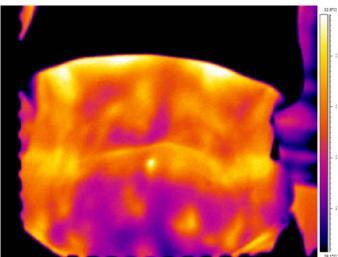


After Alcohol Swab

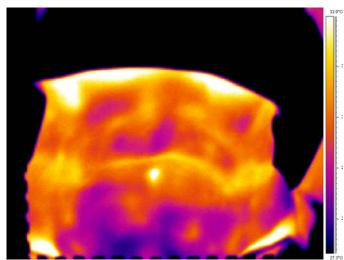
Participant 47 Female, Age 52, BMI 26.93



Baseline

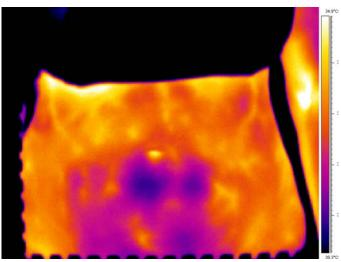


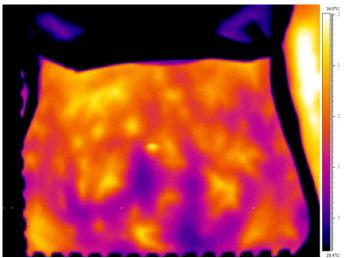
After 20 Minutes Equilibration



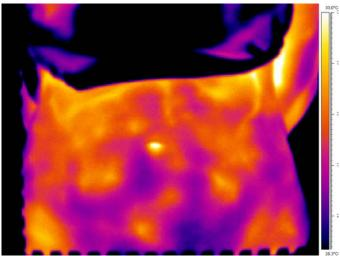
After Alcohol Swab

Participant 48 Female, Age 72, BMI 23.08



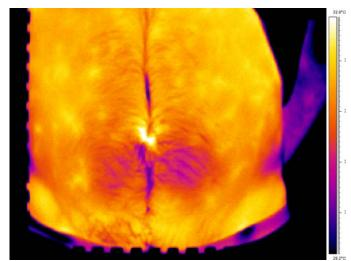


After 20 Minutes Equilibration

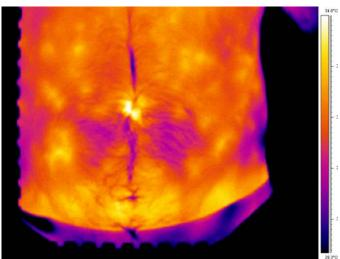


After Alcohol Swab

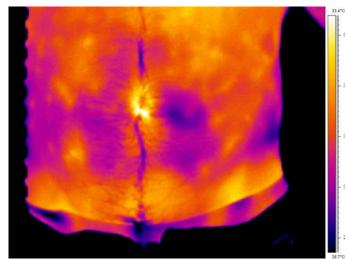
Participant 49 Female, Age 56, BMI 22.64



Baseline

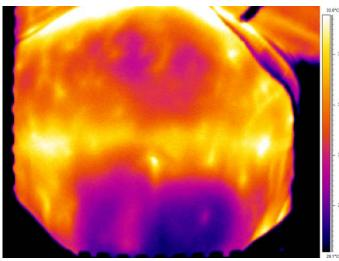



After 20 Minutes Equilibration



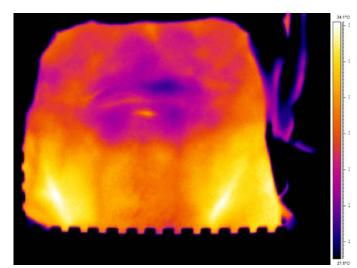
After Alcohol Swab

Participant 50 Male, Age 36, BMI 23.16

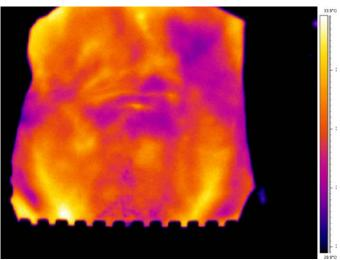




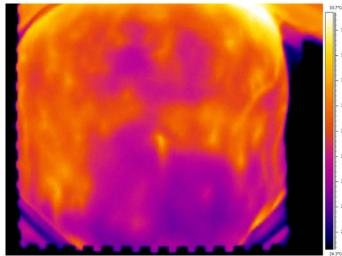
After 20 Minutes Equilibration



Baseline

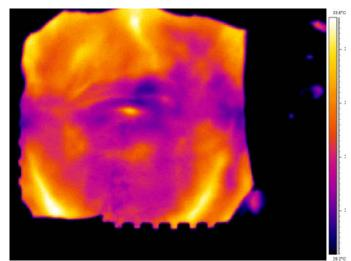


After 20 Minutes Equilibration



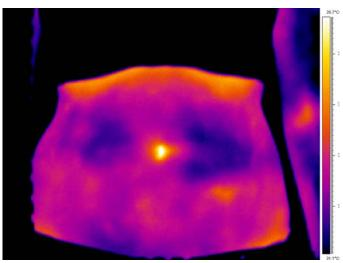
After Alcohol Swab

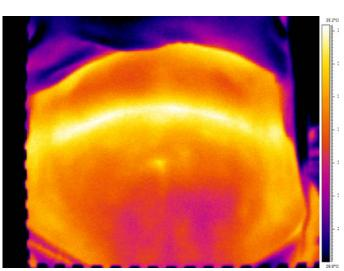
Participant 51 Female, Age 72, BMI 26.66



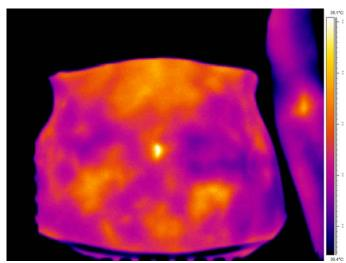
After Alcohol Swab

Participant 52 Male, Age 81, BMI 18.83

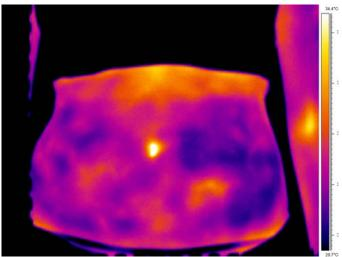




Baseline

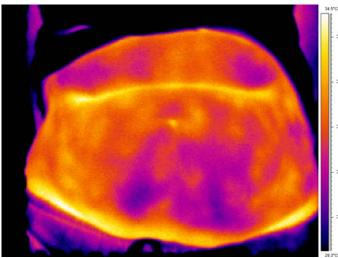


After 20 Minutes Equilibration

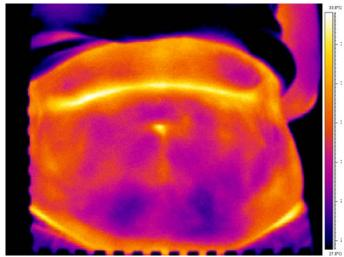


After Alcohol Swab

Participant 53 Female, Age 18, BMI 19.03

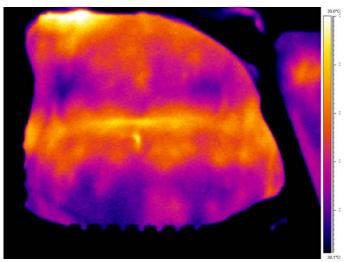


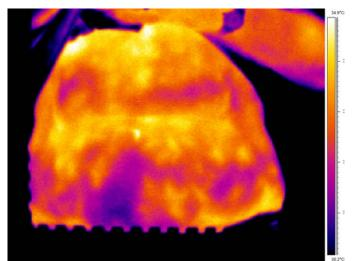
After 20 Minutes Equilibration



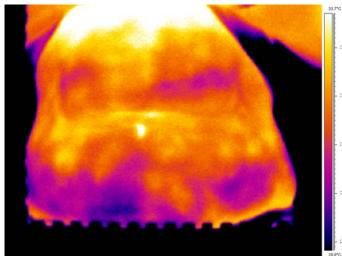
After Alcohol Swab

Participant 54 Female, Age 62, BMI 27.49






After 20 Minutes Equilibration

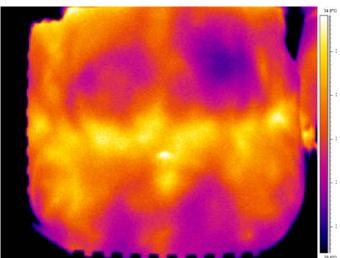


After Alcohol Swab

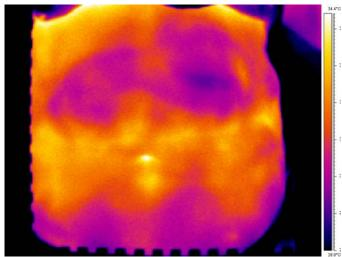
Participant 55 Female, Age 53, BMI 24.77



Baseline

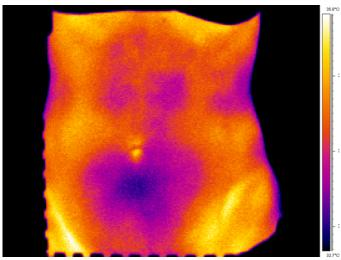


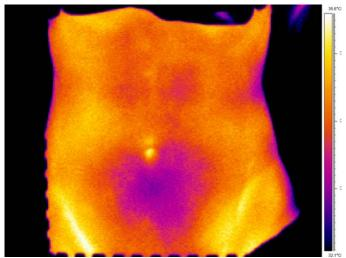
After 20 Minutes Equilibration



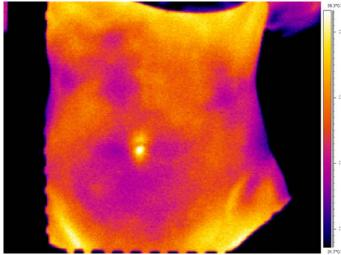
After Alcohol Swab

Participant 56 Female, Age 40, BMI 31.16






After 20 Minutes Equilibration




After Alcohol Swab


Participant 57 Female, Age 59, BMI 20.01



Baseline

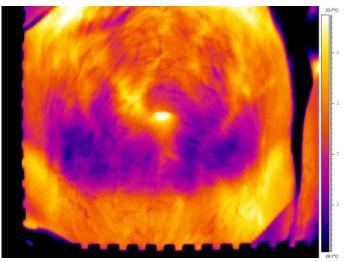



After 20 Minutes Equilibration



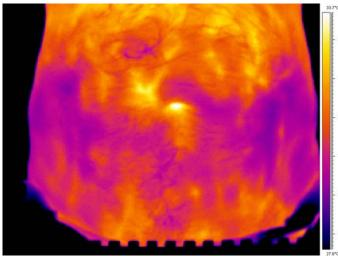
After Alcohol Swab

Participant 58 Male, Age 53, BMI 28.65



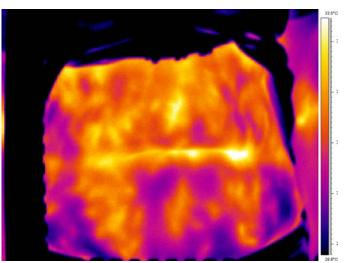


After 20 Minutes Equilibration

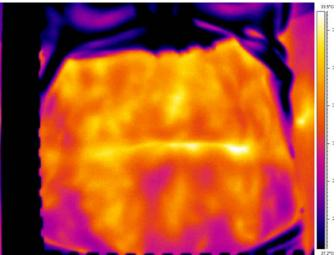


After Alcohol Swab

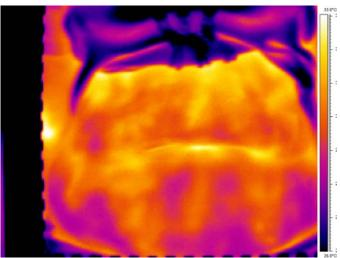
Participant 59 Male, Age 71, BMI 26.93



Baseline

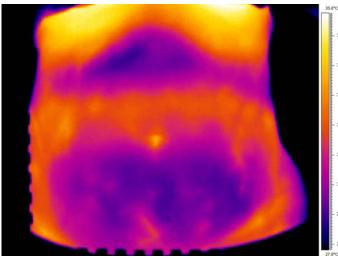


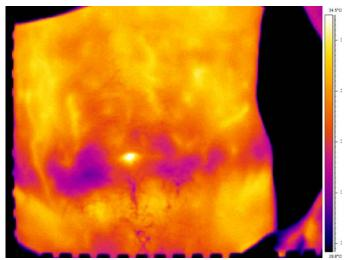
After 20 Minutes Equilibration



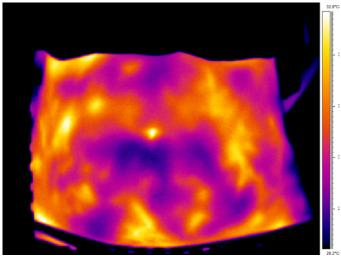
After Alcohol Swab

Participant 60 Female, Age 67, BMI 22.71

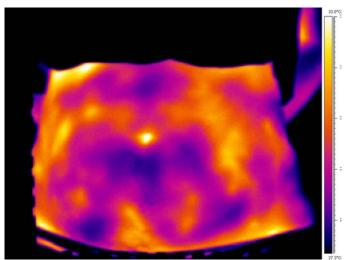




Baseline

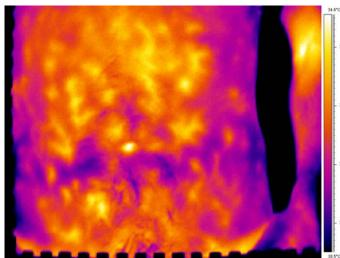


After 20 Minutes Equilibration

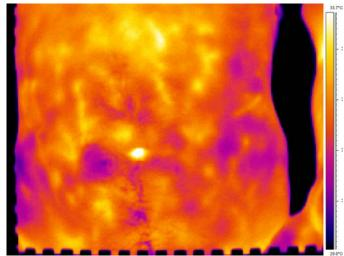


After Alcohol Swab

Participant 61 Female, Age 44, BMI 27.51

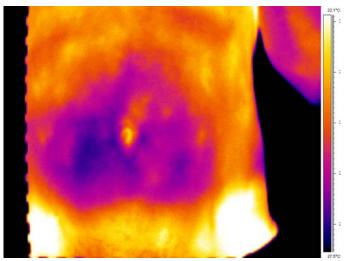



After 20 Minutes Equilibration



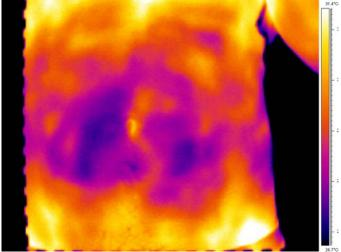
After Alcohol Swab

Participant 62 Male, Age 50, BMI 23.42



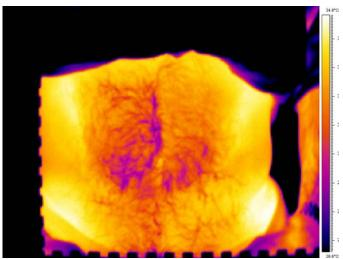


After 20 Minutes Equilibration

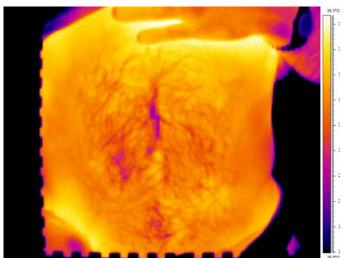


After Alcohol Swab

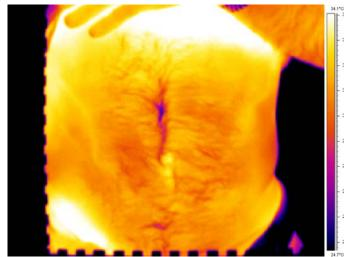
Participant 63 Male, Age 39, BMI 25.88



Baseline

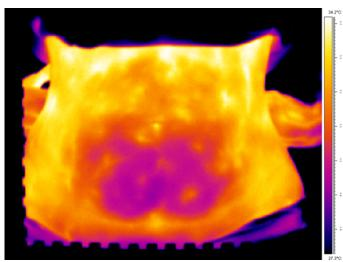


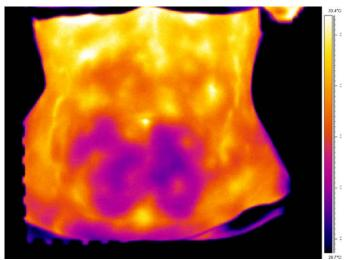
After 20 Minutes Equilibration



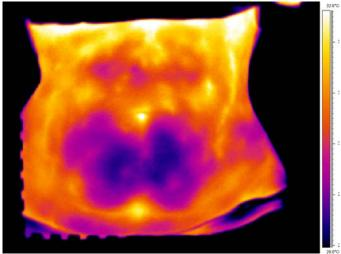
After Alcohol Swab

Participant 64 Male, Age 66, BMI 23.46



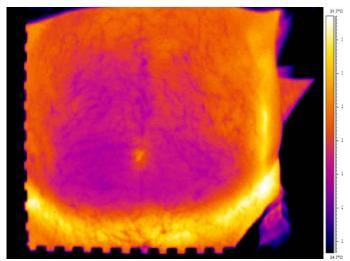


After 20 Minutes Equilibration

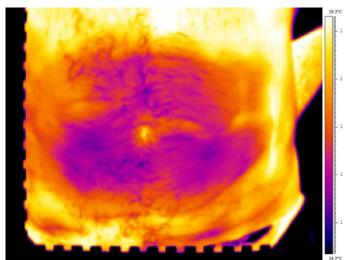


After Alcohol Swab

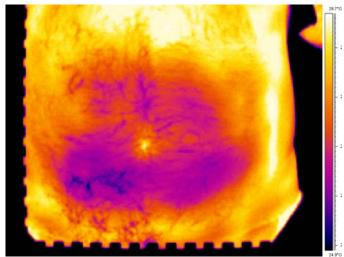
Participant 65 Female, Age 70, BMI 20.22



Baseline

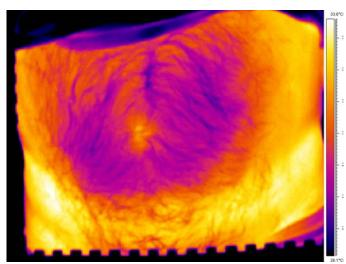


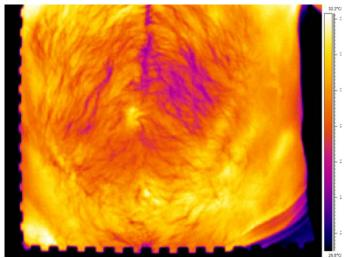
After 20 Minutes Equilibration



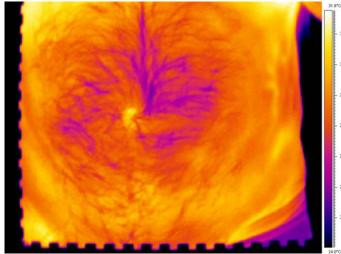
After Alcohol Swab

Participant 66 Male, Age 64, BMI 28.12



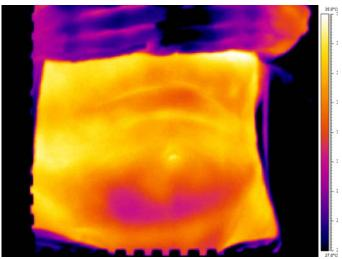


After 20 Minutes Equilibration

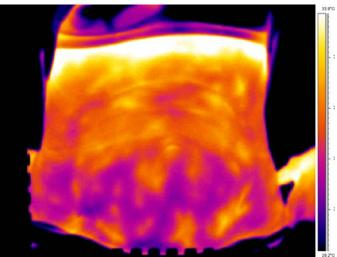


After Alcohol Swab

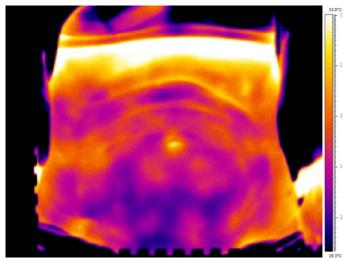
Participant 67 Male, Age 66, BMI 31.37



Baseline

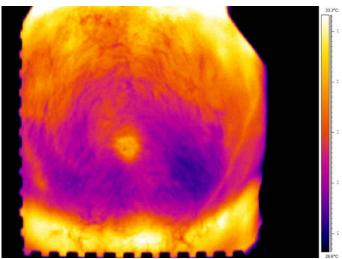



After 20 Minutes Equilibration



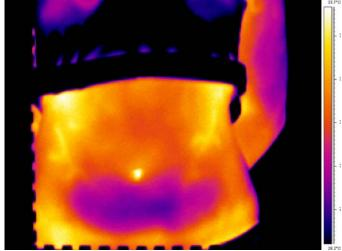
After Alcohol Swab

Participant 68 Female, Age 82, BMI 21.30

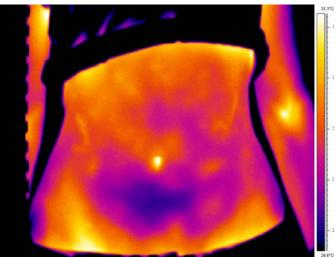




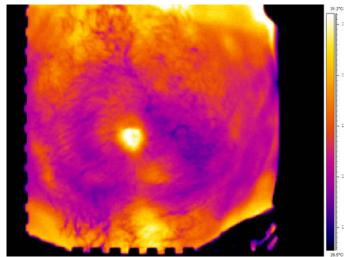
After 20 Minutes Equilibration



Baseline

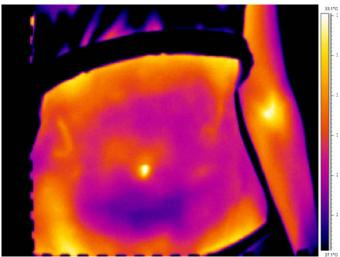


After 20 Minutes Equilibration



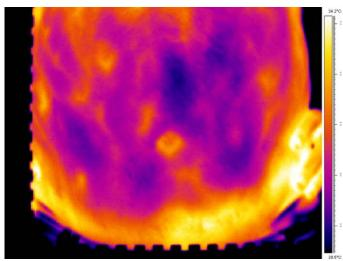
After Alcohol Swab

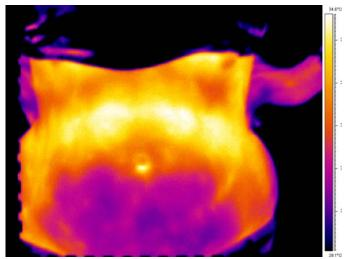
Participant 69 Male, Age 51, BMI 25.38



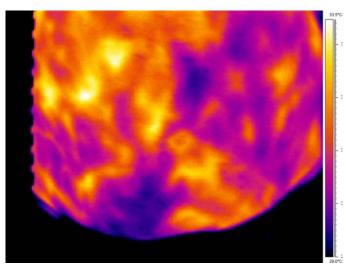
After Alcohol Swab

Participant 70 Female, Age 23, BMI 20.01

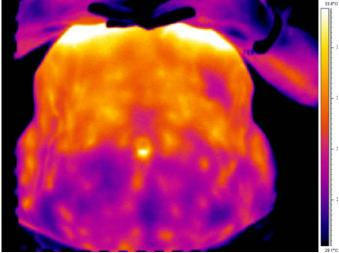




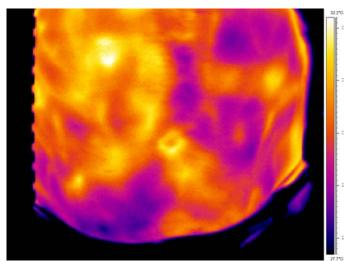
Baseline



After 20 Minutes Equilibration

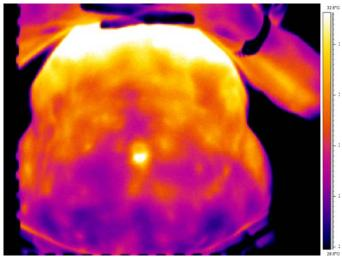


After 20 Minutes Equilibration



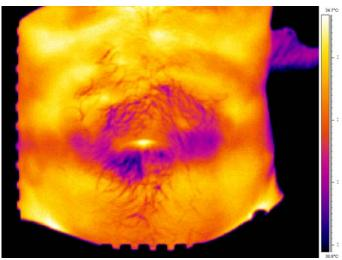
After Alcohol Swab

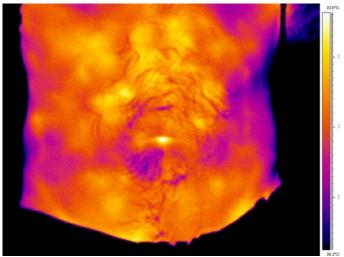
Participant 71 Male, Age 65, BMI 30.75



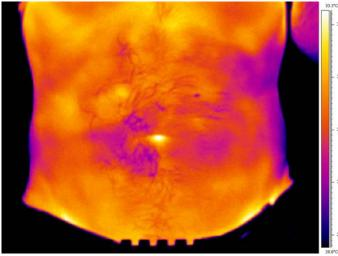
After Alcohol Swab

Participant 72 Female, Age 61, BMI 24.46





After 20 Minutes Equilibration



After Alcohol Swab

Participant 73 Male, Age 64, BMI 19.81